
# Phonics and Reading in Reception, Year 1 and 2



#### Aims



Hopefully you will feel confident in supporting your children with:

- What phonics is and how we teach it in school.
- Reading and phonic strategies you can use at home to improve reading skills.

### English National Curriculum



The overarching aim for English in the national curriculum is to promote high standards of language and literacy by equipping pupils with a strong command of the spoken and written language, and to develop their love of literature through widespread reading for enjoyment. The national curriculum for English aims to ensure that all pupils:

- read easily, fluently and with good understanding
- develop the habit of reading widely and often, for both pleasure and information
- acquire a wide vocabulary, an understanding of grammar and knowledge of linguistic conventions for reading, writing and spoken language
- appreciate our rich and varied literary heritage
- write clearly, accurately and coherently, adapting their language and style in and for a range of contexts, purposes and audiences
- use discussion in order to learn; they should be able to elaborate and explain clearly their understanding and ideas
- are competent in the arts of speaking and listening, making formal presentations, demonstrating to others and participating in debate

## English National Curriculum Reception

Reading Early Learning Goal

• Children read and understand simple sentences. They use phonic knowledge to decode regular words and read them aloud accurately. They also read some common irregular words. They demonstrate understanding when talking with others about what they have read.

#### What is reading?



The programmes of study for reading consist of 2 dimensions:

- word reading
- comprehension (both listening and reading)

It is essential that teaching focuses on developing pupils' competence in both dimensions.

Skilled word reading involves both the speedy working out of the pronunciation of unfamiliar printed words (decoding) and the speedy recognition of familiar printed words. Underpinning both is the understanding that the letters on the page represent the sounds in spoken words. This is why phonics should be emphasised in the early teaching of reading to beginners (ie unskilled readers) when they start school.

#### What is phonics?



- Words are made up from small units of sound called phonemes.
- Phonics teaches children to be able to listen carefully and identify the phonemes that make up each word.
- This helps children to learn to read words and to spell words.
- Children are taught the phonemes and graphemes for sounds.
- Children are taught to segment sounds and words.
- Children are taught to blend sounds to make words.

#### What is phonics?

What is a Phoneme?

- Sound that you hear (44 of them).
- Can be made of more than one letter.

What is a grapheme?

- It's a written letter or group of letters representing the sound.
- There are around 120 graphemes.

https://www.youtube.com/watch?v=TkXcabDUg7Q&feature=emb\_rel\_pause

### What is phonics?

What is segmenting?

- This is the opposite of blending.
- Children are able to say a word and then break it up into the phonemes that make it up.
- This skill is vital in being able to spell words.

What is blending?

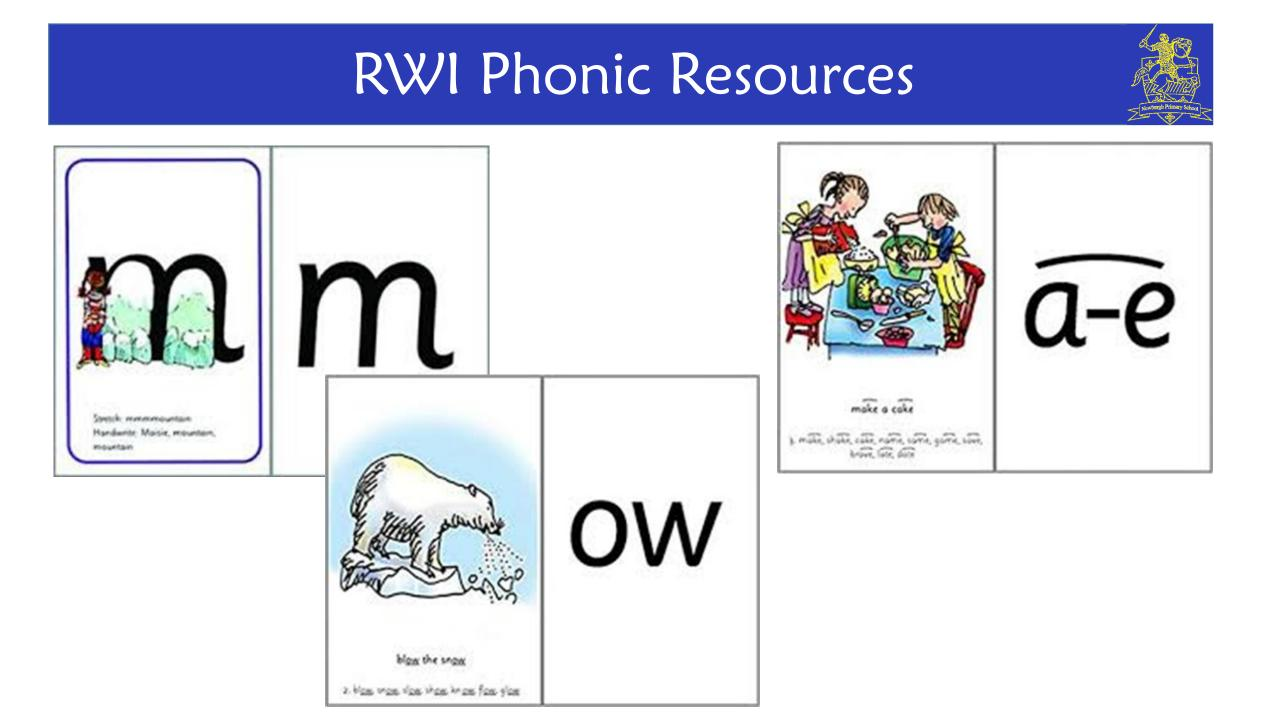
- This is when children say the sounds that make up a word and are able to merge the sounds together until they can hear what the word is.
- This skill is vital in learning to read.

https://www.youtube.com/watch?v=dEzfpod5w\_Q



### How is phonics taught?

- Repetition of learning
- Songs and rhymes
- Actions
- Reading and writing using different methods (magnetic letters, chalk)
- Games
- 25/30 minutes daily
- RWI scheme



### How to help with phonics at home



- Sounds and rhymes.
- Reading and writing words.
- Spellings KS1.
- Phonic games.
- Phonic reading books.

### How is reading taught in school?



- In ability set groups.
- Same book within the group.
- Learn to follow the text as others and themselves read (reading finger).
- Apply phonic knowledge to the text.
- Discuss pictures in the text.
- Retell parts of the text.
- Answer questions based on the text.
- Once children can decode texts confidently more of a focus is given to comprehension.

### How to help reading at home?

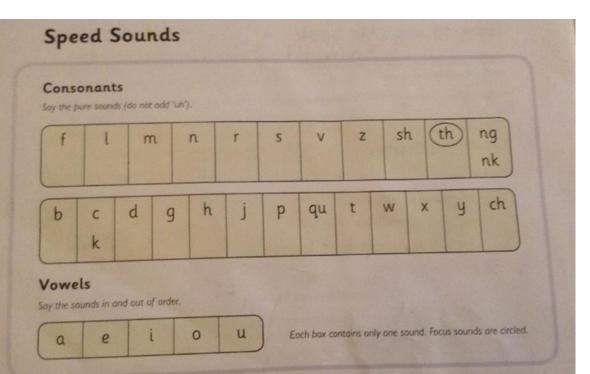
Vertrage Primery Related

- Make it fun!
- Let children see you reading.
- Read with your child (books, magazines, newspaper, football programmes, comics, emails, internet pages, catalogues).
- Read things they are interested in.
- Talk about what they are reading talk before you start the books, whilst you read the book and after you have read it.
- Praise!









#### Speed sounds Consonants Say the pure sounds (do not add 'uh'). th sh ng Z V S r n m nk ve ZZ SS rr (nn) 11 mm ff S (se) kn ch X y W + qu P h j d g b C tch wh ++ PP dd bb k 99 ck emphasise both 'ai' and 'ay' Vowels Say the sounds in and out of order. high blow see day UD on in hen at happy head boy whirl shout fair for car look spoil Z00 door snore Each box contains one sound but sometimes more than one grapheme. Focus graphemes are circled



Read in Fred Talk (pure sounds). sl <u>ow far lunch</u> boy Floyd Roy Toya Troy point join	
Read in syllables.	Sun`day → Sunday
ead the root word first and then with the ending. oint> pointed look> looked	
d words	
e be said no so go to all call	the

#### Vocabulary check

Discuss the meaning (as used in the story) after the children have read each word.

8 . 80 . 222 - 1

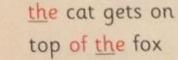
	derinition.				
hunt	search				
greenhouse	a warm glass house where plants are grown				
tortoise	a slow moving creature with a large protective shell				

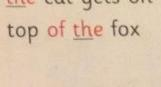
Punctuation to note in this story:

Troy Grandad Mum Floyd Roy Toya

Capital letters for names

The On We Let's Capital letters that start sentences Full stop at the end of each sentence





the hen gets on top of the cat




Troy is a lucky boy.

Ditty 2 On top

He has got a tortoise!

The tortoise is called Floyd.

the fox gets on top of the dog



On Sunday, Floyd got lost. "He cannot be far away," said Mum. "He is too slow to go far."





#### Questions to talk about

Re-read the page. Read the question to the children. Tell them whether it is a FIND IT question or PROVE IT question.

FIND IT

- ✓ Turn to the page
- ✓ Read the question
- J Find the answer

rage 13

✓ Turn to the page
✓ Read the question
✓ Find your evidence
✓ Explain why

PROVE IT

Page 8:	FINDIT	Why is Troy a lucky boy?
Page 9:	FINDIT	Why did Mum say that Floyd could not be far away?
Page 10:	FINDIT	What did Grandpa Roy suggest they do?
A CONTRACTOR OF	FINDIT	Who went on the tortoise hunt?
Page 11:		Where did Mum and Grandpa Roy look?
Page 12:	FINDIT	Why did Troy point to Mum's lunch?
Page 13:	FINDIT	
Dece 13.	FINDIT	What is Floyd thinking?


Ditty I	
What is the cat	doing at the start of the story?
What does the o	at do when the dog runs up?
Why did the cat	hide in the pot?
Ditty 2	
Which animal g	ets on top of the dog?
What goes wron	g when the bug gets on top of the hen?
What sort of thi	ngs can fit on top of one another?
Ditty 3	
Where is the firs	t place that the cat chases the mouse?
How does the co	at get wet?
	use get into the bath?



up	dog	bu	t	cat	ran
pot	in	hid	d	sun	then
ed words	for Ditty 2				
on	dog	0	f	hen	top
gets	the	со	ıt	fox	bug
d words	for Ditty 3				
bed	on	on		nat	the
wet	0	a		cat	in

ipeed words	Children practise and in and out of i	reading the words acros arder clearly and quickly	ss the rows, down the colur 4		
boy	he	Floyd	looked	hunt Troy	
Roy	to	Toya	50		
point	all	join	no	tortoise	
lucky slow		go	called	far	









#### About the story

Traditional tales have been told for many years. This story is known in many cultures, including Norse and North American. It belongs to the tradition that explains why some things in the world are as they are. Enjoy sharing and retelling this timeless story with your child again and again.

#### Tips for reading together

#### Talk together

- . Look at the cover of the book together and read the title. Ask: Did you know that bears don't have long tails like the one on the cover? How do you think he might have lost his tail?
- . Talk about something your child might have lost that was precious to them. Ask: How did you feel? Did you ever find it again?
- · Read pages 2 to 5 together. Ask your child if they can think of any words to describe foxes. Ask: How do you think a fax could be to blame for the bear's stumpy tail?

#### About the words in this story

Your child should be able to read most of the words in this book. Some of them may be more challenging or unusual, such as:

either caught grumpy icicle laughing believe

Encourage your child to sound out and blend these words. If necessary, read them to your child and explain their meaning.

#### During reading

- . Encourage your child to read the story to you. They may be able to read more than a few pages at a time, to build up their reading stomina.
- . Talk about the story language. Look out for phrases which tell you this is a tale that has been told many times, e.g. Once, long ago ....
- Encourage your child to use lots of expression. as they read. Draw attention to punctuation that adds expression to the story as it is read alaud, such as exclamation marks, commos, speech marks and question marks.
- Look out for descriptive language that tells us how things are said or done, e.g. waved, asked,
- · Re-read sentences to facus on their meaning where necessary.

Use lots of praise to

to keep reading!

encourage your child

#### Retell the story

Once upon a time ...



The end.

#### C Tips for retelling the story

#### Talk about the story

- \* Ask your child to tell you why Fax decided to trick Bear. Ask: What kind of character is Fai . Look together at pages 16 to 20. Ark your child to suggest words that describe how Bear was feeling in the pictures on these pages, such as freezing, hopeful, determined or annoved.
- Read the first sentence on page 6. Ask your child which word tells us how Fax was movi-Help them to identify tratting. Ask: Can you think of any other words that could tell us how he moved? E.g. ran, crept, podded.
- Ask: Do you think this is really how bears come to have short stumpy tails?

#### I Retell the story using the story map

- . Now you have read the story and talked about it, use the story map on page 24 to re the story together. Each picture shows an important part of the story.
- · Encourage your child to retell the story in their own words. You could do this togeth take it in turns to tell different parts of it.
- · As they retell the story, encourage your child to include descriptions of how both Fi Bear were feeling as well as relating the events of the story.

#### OXFORD


#### anat Chiercolon Street, Oxford, CK2 a207 United Kingdom Indiana Understativy Prices in a department of the University

Questioners & Oaked University Disco 2011

The moral rights of the author have been amound.

all methods preserved. Nov parts of this put

Brandy Library Cataloguing in Publication Data




#### Comprehension



Comprehension is focussed around different reading domains.

- A meaning of words
- B find, explain and record
- C sequence and summarise
- D inference
- E predict

#### Phonics and Reading at Newburgh



Thank you for your time and if you would like to find out more please use the following web link to help you or email <u>admin2325@welearn365.com</u>

https://www.ruthmiskin.com/en/find-out-more/parents/